# Morinaga Institute of Biological Science, Inc.

# Mouse C-peptide ELISA Kit



### [Intended Use]

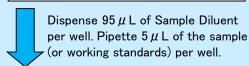
The Morinaga Mouse C-peptide ELISA Kit is for the quantitative determination of C-peptide in mouse serum, plasma, and fluid. Please read the complete kit insert before performing this assay. The kit is for *Laboratory Use Only*. It is not intended for use in diagnostic procedures.

# [Introduction]

C-peptide is formed from pro-insulin and cosecreted with insulin. Measuring the amount of Cpeptide is useful as an index of insulin secretion. The Morinaga Mouse C-peptide ELISA Kit is a simple, precise, and sensitive ELISA sandwich assay for mouse C-peptide.

# (Assay flow)

#### Preparation of standard and samples



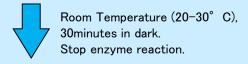
#### First reaction



#### **Second reaction**



#### **Enzyme reaction**



Measurement of absorbance

## [Precision]

The intra-assay precision (C.V.) :  $\leq$  10 % The inter-assay precision (C.V.) :  $\leq$  10 % The Lot to Lot precision (C.V.) :  $\leq$  10 %

# Morinaga Institute of Biological Science, Inc.

# [Characteristics of Kit]

Sample size

Only 5µL

Sample

Serum, plasma, or fluid

Test

96 wells (8 wells x 12 modules)

Reagents

In liquid form (except standard)

Assay range

0.1-6.4 ng/mL

Assay time

Same day procedure

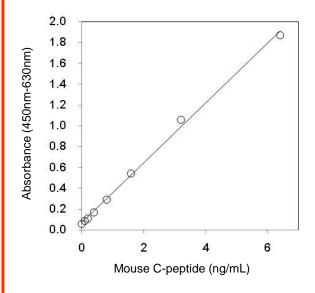
Recovery

When mouse C-peptide was spiked in a 5  $\,\mu$  L mouse serum sample, the recovery was 100%  $\pm$  20%.

# [Specificity]

Substance	Substance Reactivity	
Mouse Insulin	Not Detected	

# **Typical Standard**



	Name of component	Content	Quantity
А	Antibody-coated microplate module (One module consists of 8 wells)	6 modules / pack	2 packs
В	Mouse C-peptide Standard, Lyophilized	2.56ng/vial	2 vials
С	Anti-C-peptide Enzyme Conjugate Stock Solution	13 mL	1 bottle
D	Enzyme Substrate (TMB) Solution*	13 mL	1 bottle
E	Stop Solution (1 N Sulfuric Acid)	13 mL	1 bottle
F	Sample Diluent	30 mL	1 bottle
G	Wash Buffer Stock Solution (20X Concentrate)	50 mL	1 bottle
	Frame for affixing the microplate well module		1 piece
	Plastic microplate cover		1 piece

TMB solution\*: Avoid exposure to light.

# [Other required reagents and instruments]

Micropipettes and disposable tips

Volumetric flasks

Distilled or deionized water

Polypropylene microtubes

Test tube racks

Vortex mixer

Aspirator for washing procedure

Microplate reader

(capable of measuring A450 and A630 values)

## [Contact us]

Morinaga Institute of Biological Science, Inc.

URL: https://www.miobs-e.com E-mail: info\_miobs\_e@morinaga.co.jp